

Global Markets Research

Research Alert

Higher US price prints support higher for longer stance

Higher services and commodity prices prompted acceleration in 1Q PCE

Latest FOMC flagged persistent inflationary concern and pushed back near-term rate cut

We now expect the Fed to begin easing in 4Q; barring a collapse in labour market

Overview

In the latest FOMC statement and recent Fed speaks, officials have largely flagged concerns that there was a lack of further progress towards the 2.0% inflation objective in recent months, not only dampening rate cut outlook but also reignited small chatters on possibility of a rate hike. Fed Chair Jerome Powell nonetheless, downplayed expectations that Fed's next move will be a rate hike, saying that favourable supply factors can keep inflation on the right track. He added that the current stance is "sufficiently restrictive", implying that rate cuts remain on the cards although not in the near term. This reaffirmed our expectation that the Fed has no urgency to cut and would push back the magnitude as well as timing of its easing cycle to the last quarter of the year.

US core PCE-prices has stabilized around a 3-year low of 2.8%, but sticky services inflation has and may drive price prints higher till year end

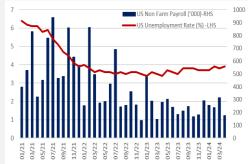
- With the Fed assessment on the lack of progress towards the 2.0% inflation target (Figure 1) at this juncture and amidst a still tight, albeit less, labour market (Figure 2), we now expect the Fed to start easing in 4Q, and probably by 25bps for the year. (Previous estimate: 3Q and 75bps cut in 2024).
- In fact, the latest Fed's preferred inflation gauge reaffirmed the Fed's view, with headline PCE prices accelerating at a faster than expected pace to 2.7% y/y in March (Feb: +2.5% y/y), while core also came above street estimate at +2.8% y/y for the same month.
- Sticky services inflation (driven by healthcare and financial services recently), elevated inflation expectations and generally higher global commodity prices partly due to supply-side factors, like weather-related disruption on food prices as well as geopolitical tensions on oil prices and supply chain disruptions, could potentially drive price prints higher till year end.
- Based on our calculation, every \$1/barrel increase in WTI could send US inflation prints up by 0.2ppts m/m for that specific month.
- In reality, the easing trend in inflation has not only stalled, but is reversing. Both headline as well as core PCE prices have accelerated from an average of 0.2% m/m growth in 2H of 2023 to an average of +0.4% m/m in 1Q of 2024.
- Even assuming a conservative 0.2% m/m increase in core prices for the rest of the year, core-PCE is expected to flirt around the 3% level for the rest of the year. This would translate into a 2.8% average increase in core PCE for full year 2024, above Fed's March forecast of 2.6%.
- A more likely 0.3% m/m increase for the rest of 2024 could send core PCE above Powell's "comfortable" level of 3.0% again in July and spiralling towards 3.9% in December 2024. This will bring full year core PCE to average even higher at 3.2% in 2024.

Labour market health a wild card

Despite our expectation of sticky price pressures with likelihood of a reacceleration in price prints in the 2H of the year, we are pencilling one rate cut in 4Q largely on account that the impact from the tightened monetary policy may be finally trickling

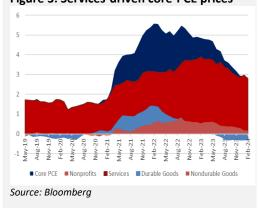
Source: Bloomberg

Figure 2: Still tight labour market



Source: Bloomberg

Figure 3: Services-driven core-PCE prices





into the labour market. That said, we have not observed any dislocation in the labour force at this juncture although hiring plans have slowed. In addition, gains in non-farm payroll have slowed to +175k in April, but this comes after a very strong March reading of +315k and is still above the recent low of +163k in October 2023.

Conclusion and implications on monetary policy

In short, barring any shocks in prices and dislocations in the labour market, a 0.3% m/m increase in core-PCE for 2024 and +0.1% m/m in 2025 suggests that core-PCE will only moderate again in early 2025 and back below the 3.0% level in 2Q of 2025. With this, we are revising our house view that the first-rate cut will start in 4Q, with a total of 25bps rate cuts expected for 2024.

Table 1. Economic projections of Federal Reserve Board members and Federal Reserve Bank presidents, under their individual assumptions of projected appropriate monetary policy, March 2024

| Percent | | | | | | | | | | | | |
|--|---------------------|------------|------------|-------------------------------|--------------------|--------------------|--------------------|--------------------|--------------------|-------------------------------|--------------------|--------------------|
| Variable | Median ¹ | | | Central Tendency ² | | | Range ³ | | | | | |
| | 2024 | 2025 | 2026 | Longer run | 2024 | 2025 | 2026 | Longer run | 2024 | 2025 | 2026 | Longer run |
| Change in real GDP December projection | 2.1 1.4 | 2.0 1.8 | 2.0 1.9 | 1.8 | 2.0-2.4 1.2-1.7 | 1.9-2.3 1.5-2.0 | 1.8-2.1 1.8-2.0 | 1.7-2.0 1.7-2.0 | 1.3-2.7 0.8-2.5 | 1.7-2.5 1.4-2.5 | 1.7-2.5 1.6-2.5 | 1.6-2.5 1.6-2.5 |
| Unemployment rate December projection | 4.0 4.1 | 4.1 4.1 | 4.0 4.1 | 4.1 | 3.9-4.1 4.0-4.2 | 3.9–4.2 4.0–4.2 | 3.9-4.3 3.9-4.3 | 3.8-4.3 3.8-4.3 | 3.8-4.5 3.9-4.5 | 3.7-4.3 3.8-4.7 | 3.7-4.3 3.8-4.7 | 3.5-4. 3.5-4. |
| PCE inflation December projection | 2.4 2.4 | 2.2 2.1 | 2.0 2.0 | 2.0 | 2.3–2.7 2.2–2.5 | 2.1-2.2 2.0-2.2 | 2.0-2.1 2.0 | 2.0 2.0 | 2.2–2.9 2.1–2.7 | 2.0 – 2.5 2.0 – 2.5 | 2.0-2.3 2.0-2.3 | 2.0 2.0 |
| Core PCE inflation ⁴ December projection | 2.6 2.4 | 2.2 2.2 | 2.0 2.0 | ! ! ! | 2.5-2.8 2.4-2.7 | 2.1-2.3 2.0-2.2 | 2.0-2.1 2.0-2.1 | | 2.4-3.0 2.3-3.0 | $\substack{2.0-2.6\\2.0-2.6}$ | 2.0-2.3 2.0-2.3 | ! ! |
| Memo: Projected appropriate policy path | | | | | | | | | | | | |
| Federal funds rate December projection | 4.6 4.6 | 3.9 3.6 | 3.1 2.9 | 2.6 2.5 | 4.6-5.1 4.4-4.9 | 3.4-4.1 3.1-3.9 | 2.6-3.4 2.5-3.1 | 2.5-3.1 2.5-3.0 | 4.4-5.4 3.9-5.4 | 2.6-5.4 $2.4-5.4$ | 2.4-4.9 2.4-4.9 | 2.4-3. 2.4-3. |

Source: Federal Reserve

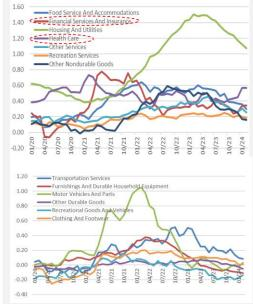
Table 2. House View on Interest Rate and FX Forecasts

| FX | This Week | 2Q-24 | 3Q-24 | 4Q-24 | 1Q-25 |
|---------|-----------|--------|--------|--------|--------|
| DXY | 103-107 | 105.43 | 105.56 | 103.45 | 101.38 |
| EUR/USD | 1.06-1.09 | 1.06 | 1.05 | 1.06 | 1.06 |
| GBP/USD | 1.24-1.27 | 1.24 | 1.22 | 1.23 | 1.24 |
| USD/JPY | 150-156 | 152 | 149 | 146 | 143 |
| AUD/USD | 0.64-0.67 | 0.65 | 0.65 | 0.65 | 0.66 |
| USD/MYR | 4.71-4.78 | 4.73 | 4.68 | 4.64 | 4.57 |
| USD/SGD | 1.34-1.37 | 1.35 | 1.35 | 1.34 | 1.33 |
| | | | | | |

| Rates, % | Current | 2Q-24 | 3Q-24 | 4Q-24 | 1Q-25 |
|----------|-----------|-----------|-----------|-----------|-----------|
| Fed | 5.25-5.50 | 5.25-5.50 | 5.25-5.50 | 5.00-5.25 | 4.50-4.75 |
| ECB | 4.50 | 4.25 | 3.75 | 3.50 | 3.50 |
| BOE | 5.25 | 5.25 | 4.75 | 4.50 | 4.50 |
| BOJ | 0 - 0.10 | 0 - 0.10 | 0 - 0.10 | 0 - 0.10 | 0 - 0.10 |
| RBA | 4.35 | 4.35 | 4.35 | 4.10 | 4.10 |
| BNM | 3.00 | 3.00 | 3.00 | 3.00 | 3.00 |

Source: HLBB Global Markets Research

Figure 4: Upticks in selected services subsectors



Source: Bloomberg

Figure 5: High correlation between oil and **PCE** prices



Source: Bloomberg

Figure 6: Inflation expectations have ticked up alongside higher commodity prices

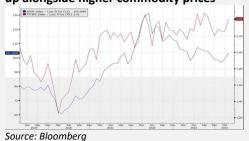
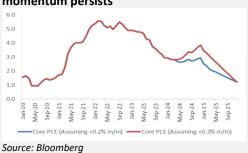


Figure 7: Core PCE is poised to climb higher again should the current month-on-month

momentum persists





Hong Leong Bank Berhad

Fixed Income & Economic Research, Global Markets Level 8, Hong Leong Tower 6, Jalan Damanlela Bukit Damansara 50490 Kuala Lumpur

Tel: 603-2081 1221 Fax: 603-2081 8936

Email: <u>HLMarkets@hlbb.hongleong.com.my</u>

DISCLAIMER

This report is for information purposes only and does not take into account the investment objectives, financial situation or particular needs of any particular recipient. The information contained herein does not constitute the provision of investment advice and is not intended as an offer or solicitation with respect to the purchase or sale of any of the financial instruments mentioned in this report and will not form the basis or a part of any contract or commitment whatsoever.

The information contained in this publication is derived from data obtained from sources believed by Hong Leong Bank Berhad ("HLBB") to be reliable and in good faith, but no warranties or guarantees, representations are made by HLBB with regard to the accuracy, completeness or suitability of the data. Any opinions expressed reflect the current judgment of the authors of the report and do not necessarily represent the opinion of HLBB or any of the companies within the Hong Leong Bank Group ("HLB Group"). The opinions reflected herein may change without notice and the opinions do not necessarily correspond to the opinions of HLBB. HLBB does not have an obligation to amend, modify or update this report or to otherwise notify a reader or recipient thereof in the event that any matter stated herein, or any opinion, projection, forecast or estimate set forth herein, changes or subsequently becomes inaccurate.

HLB Group, their directors, employees and representatives do not have any responsibility or liability to any person or recipient (whether by reason of negligence, negligent misstatement or otherwise) arising from any statement, opinion or information, expressed or implied, arising out of, contained in or derived from or omission from the reports or matter.

Potential and actual conflict of interest may arise from the activities of HLB Group. HLB Group constitute a diversified financial services group. These entities engage in a wide range of commercial and investment banking, brokerage, funds management, hedging transactions and other activities for their own account or the account of others. In the ordinary course of their business, HLB Group may effect transactions for their own account or for the account of their customers and hold long or short positions in the financial instruments. HLB Group, in connection with its business activities, may possess or acquire material information about the financial instruments. Such activities and information may involve or have an effect on the financial instruments. HLB Group have no obligation to disclose such information about the financial instruments or their activities.

The past performance of financial instruments is not indicative of future results. Whilst every effort is made to ensure that statements of facts made in this report are accurate, all estimates, projections, forecasts, expressions of opinion and other subjective judgments contained in this report are based on assumptions considered to be reasonable as of the date of the document in which they are contained and must not be construed as a representation that the matters referred to therein will occur. Any projections or forecasts mentioned in this report may not be achieved due to multiple risk factors including without limitation market volatility, sector volatility, corporate actions, the unavailability of complete and accurate information. No assurance can be given that any opinion described herein would yield favorable investment results. Recipients who are not market professional or institutional investor customer of HLBB should seek the advice of their independent financial advisor prior to taking any investment decision based on the recommendations in this report.

HLBB may provide hyperlinks to websites of entities mentioned in this report, however the inclusion of a link does not imply that HLBB endorses, recommends or approves any material on the linked page or accessible from it. Such linked websites are accessed entirely at your own risk. HLBB does not accept responsibility whatsoever for any such material, nor for consequences of its use.

This report is not directed to, or intended for distribution to or use by, any person or entity who is a citizen or resident of or located in any state, country or other jurisdiction where such distribution, publication, availability or use would be contrary to law or regulation. This report is for the use of the addressees only and may not be redistributed, reproduced or passed on to any other person or published, in part or in whole, for any purpose, without the prior, written consent of HLBB. The manner of distributing this report may be restricted by law or regulation in certain countries. Persons into whose possession this report may come are required to inform themselves about and to observe such restrictions. By accepting this report, a recipient hereof agrees to be bound by the foregoing limitations.